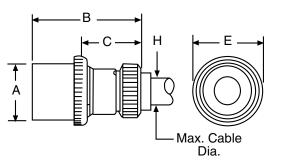
Russellstoll[°] FS/FD[™] 10-30A Metallic

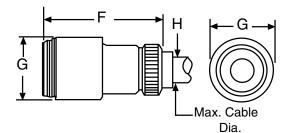
Metallic Plugs, Connectors, Receptacles and Reverse Service Female Plugs/Male Inlets. 10-30A, Maximum 600 VAC/250VDC

Dimensions

Plugs and Female Plugs



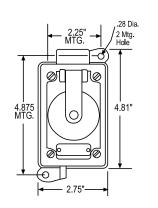
Connectors

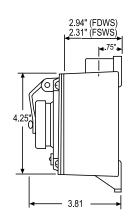


Plug, Fe	Plug, Female Plug & Connector Dimensions							
Amps		Α	В	C	E	F	G	H
10 Amp	Inches	1.75	3.62	2.25	2.00	4.00	1.87	0.75
	mm	45.65	92.07	57.15	50.80	101.60	47.62	19.050
15 Amp	Inches	1.75	3.62	2.25	2.00	4.00	1.87	0.75
	mm	45.65	92.07	57.15	50.80	101.60	47.62	19.050
20 Amp	Inches	1.75	3.62	2.25	2.00	4.00	1.87	0.75
	mm	45.65	92.07	57.15	50.80	101.60	47.62	19.050
30 Amp	Inches	1.87	3.75	2.25	2.25	4.25	2.25	1.12
	mm	47.62	95.25	57.15	57.15	107.95	57.15	28.57

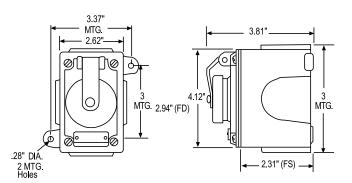
Receptacles & Male Receptacles

Standard Die Cast Aluminum Back Box (FSWS/FDWS)





Cast Aluminum / Cast Brass Back Box (3701-3732 Series)





Russellstoll[®] FS/FD[™] 10-30A Metallic

Metallic Plugs, Connectors, Receptacles and Reverse Service Female Plugs/Male Inlets. 10-30A, Maximum 600 VAC/250VDC

For Plugs & Connectors – Accessories

Combination Gland Nut and Cable Clamp



Provides extra clamping protection in hard service applications. Relieves terminals and rubber gland of all cable strain.

Plug or Connector Size	Cast Aluminum Cat. No.	Cast Brass Cat. No.	Max. Cable Dia.
Ex: 3913 10-20 Amp	3905	3905B	.62"
Ex: 3934 20/30 Amp	3906	3906B	1.12"

Notes:

Material – cast aluminum, corrosion-resistant, copper-free alloy, cast brass, epoxy powder coat finish.

Cable Bushings				
Hole Diameter for Cable (inches)	Type 2 10 Amp	Type 3 20 & 30 Amp		
.313	SG05			
.375	SG1	JG31		
.438	SG15			
.500	SG2	JG32		
.531	SG2A			
.563	SG25	JG325		
.594	SG2B			
.625	SG3	JG33		
.688	SG3A			
.750	SG4	JG34		
.875		JG35		
1.000		JG36**		
1.125		JG361**		

Notes:

When standard plugs or connectors are required to be furnished with one or more of the above accessories, add the suffix and catalog number of the accessory selected to the catalog number of the plug or connector. Complete list price is the total of the list price of the device plus the list price of the accessory. EXAMPLES – Using Catalog No. 3934:

Combo. Gland Nut & Cable Clamp	3934-3906
Adapter at 34"	3934-FSA22
1/2" Cable Bushing	3934-JG323

Conduit Adapters



Adapter tapped with NPT thread to accommodate armored and non-metallic cable or flexible conduit.

Plug or Connector Size	Cast Aluminum Cat. No.	Cast Brass Cat. No.	Tapped NPT
Ex: 3913	FSA11	FSA11B	1⁄2"
10 -20 Amp	FSA12	FSA12B	3⁄4"
Ex: 3934	FSA21	FSA21B	1⁄2"
20/30 Amp	FSA22	FSA22B	3⁄4"
	FSA23	FSA23B	1"

Type FSA furnished complete with gasket.



Type 2 Cable Bushing

Material - oil resistant neoprene.

**Special for large O.D. cable.



Type 3 Cable Bushing



Russellstoll° FS/FD[™] 10-30A Metallic

Metallic Plugs, Connectors, Receptacles and Reverse Service Female Plugs/Male Inlets. 10-30A, Maximum 600 VAC/250VDC

Convenience Bladed NEMA Style Receptacles

Designed for **rugged service/commercial interface**, the receptacles below accommodate standard bladed convenience type plugs. They can be furnished in single or

tandem units and in combination with other Russellstoll FS/FD devices. Each **includes** a standard heavy duty cast back box.

Ordering Information

	Weathertight (Flap Cap)			Watertight (Screw Cap)	
2P3W NEMA Rating*	Aluminum Duplex Receptacle	Brass Single Receptacle	Cast Aluminum (FDWS-62)" Duplex Receptacle	Aluminum Single Receptacle	Brass Single Receptacle
15 Amp 125V 5-15	3998G**	3918G	3960G	3910G	3920G
20 Amp 125V 5-20	3998G-20**	3918G-20	3960G-20	3910G-20	3920G-20

Notes:

Finish – Cast aluminum, corrosion-resistant copper-free alloy, epoxy powder coat finish. Cast brass, national finish.

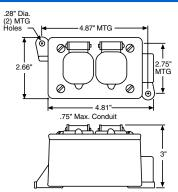
Gang Types – Can be furnished in gang or tandem units in combination with other Russellstoll FS/FD devices. See Accessory reference charts on page H24 for more information.

Outlets – Unless otherwise specified, furnished with one 34" outlet at B or D. Additional or larger outlets charged extra – see price list. Maximum outlet one inch, four way. Specify size and location. Use symbols as indicated on diagram.

A C

Dimensions

Duplex Receptacles



* Can be furnished with 250 Volt receptacles. Price on application. All the above receptacles accommodate standard convenience-type plugs.

* The aluminum duplex cover assembly will accept many varied electrical and electronic devices. Please contact your local representative or the factory with your requirements.

• Furnished with stamped Flap Cover made of heavy gage steel, cadmium plated, with spring-hinged flap.



Russellstoll[®] FS/FD[™] 10-30A Metallic – Accessories

Metallic Plugs, Connectors, Receptacles and Reverse Service Female Plugs/Male Inlets. 10-30A. Maximum 600 VAC/250VDC

Conduit Boxes

Type FS (shallow) & Type FD (deep)

Aluminum boxes have 6-32 cover mounting holes tapped to accommodate all FS and FD cover assemblies. Brass boxes





have 10-24 cover mounting holes tapped to accommodate all FS and FD cover assemblies.

bottom. Additional outlets charged extra - see price list. Specify size and location.



Single Gang

Two Gang

DSFD

DSFD: one 1.5" or two .5" top and bottom.

Cast iron available on special order - consult factory.

No. of Gangs	Туре	Cast Aluminum	Cast Brass	*Overall Dimensions	For Use With:
	FS	3701A	3721	4.12" x 2.62" x 2.31"	15-20A
Single	FD	3711A	3731	4.12" x 2.62" x 2.94"	30A
	DSFD	3781A	3782	4.12" x 3.62" x 4.12"	30A
Two	FS	3702A	3722	4.12" x 5.5" x 2.25"	15-20A
TWO	FD	3712A	3732	4.12" x 5.62" x 2.87"	30A

Notes:

When type FD devices (20A) are to be mounted in boxes, type FD boxes should be used. FS boxes will not accommodate FD devices. (30A or 3P4W)

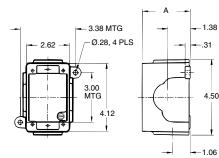
Mounting - all the above boxes are for surface mounting. For flush mounting see page H64

Boxes - Cast brass, natural finish. Cast aluminum, corrosion resistant copper-free alloy, epoxy powder coat finish.

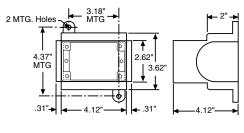
* Dimensions are overall exclusive of conduit pads and mounting lugs.

Dimensions



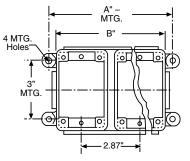


Туре	A
FS	2.31
FD	2.94



DSFD

Multiple Gang



l	I	I	3
FS	FD	FS	FD
6.50"	6.50"	5.50"	5.62"



Washdown/Light Marine

Russellstoll[®] FS/FD[™] 10-30A Metallic – Accessories

Metallic Plugs, Connectors, Receptacles and Reverse Service Female Plugs/Male Inlets. 10-30A, Maximum 600 VAC/250VDC

Adapters and covers to fit boxes on page H64-H65.

Adapter Flush Frames*

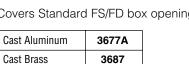
For mounting to standard wall outlet boxes (2 screw mount).


No. of Gangs	Cast Aluminum	Cast Brass	Overall Dimensions
1	3671A	3681	5" x 3.5"
2	3672A	3682	5" x 6.5"



Η **Blank Cover***

Covers Standard FS/FD box openings.



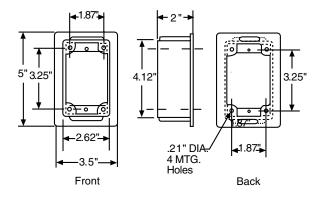


2.95" ∎1.87"∎ .15" 🏲 🍽 3.25 4.15'

Flush Wall Mounting Extension*

Cast Aluminum	3679A
Cast Brass	3679B







Russellstoll[®] FS/FD[™] 10-30A Metallic – Accessories

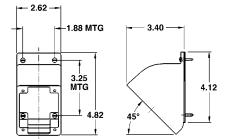
Metallic Plugs, Connectors, Receptacles and Reverse Service Female Plugs/Male Inlets. 10-30A, Maximum 600 VAC/250VDC

45° Angle Adapter*

Mounts to any FS/FD box.

Cast Aluminum	3678A
Cast Brass	3678B





Type FSWS and FDWS (with mounting shelf for box-mounted devices)

Aluminum Die-Cast Boxes with cover mounting holes tapped for 6-32 screws to accommodate all FS and FD cover assemblies.

Cat. No.	Condu	Conduit Entries	
	Тор	Bottom	
FSWS-62	3⁄4"	NA	
FDWS-62	3⁄4"	NA	
FDWS-622	3⁄4"	3⁄4"	
FDWS-63	1"	NA	
FDWS-633	1"	1"	



Notes:

* Furnished complete with gasket and screws.

Materials: Cast aluminum, corrosion-resistant, copper-free alloy, epoxy powder coat finish. Cast brass, natural finish.

Notes: Boxes - Aluminum die-cast, corrosion-resistant, copper-free alloy, epoxy powder coat finish.

Outlets - standard as listed.

Mounting - all of the above boxes are for surface mounting.

